

Milan Airports

Summer 2022 Ready to ReStart!

Incontro sezione Hospitality Assolombarda Hotel Principe di Savoia

Milano 27 giugno 2022



INDEX

The Post Pandemic European Scenario 01

Sound Figures From SEA

Milan Airports Market Focus

LIN Focus 02 03 04



The Post Pandemic European Scenario

SEA Milan Airports **1.** The Post Pandemic European Scenario: Top #15 Main Airport Systems by Recovery of Seats Offered



European Recovery:

91%

Airports Systems	Post Pandemic Recovery (%)
Istanbul	100%
Milan	98%
Lisbon	95%
Paris	91%
Amsterdam	90%
London	89%
Madrid	87%
Vienna	86%
Barcelona	84%
Zurich	84%
Copenhagen	82%
Frankfurt	82%
Warsaw	81%
Munich	76%
Rome	76%

Source: OAG ANALYSER updated on the 30° of May



02 Sound Figures From SEA

SEA Milan Mirports 02. Sound Figures from our Airports

Direct destinations from our Airports **153**



SEA Milan Airports **02. Sound Figures – European Network**



SEA Milan Airports **02.** Sound Figures – Intercontinental Network

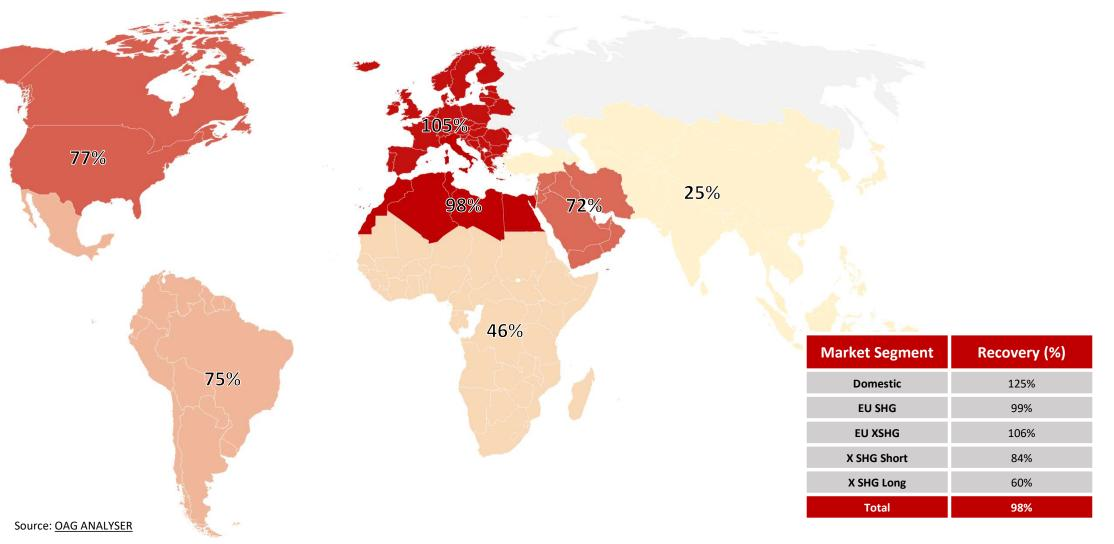


03 Milan Airports Market Focus

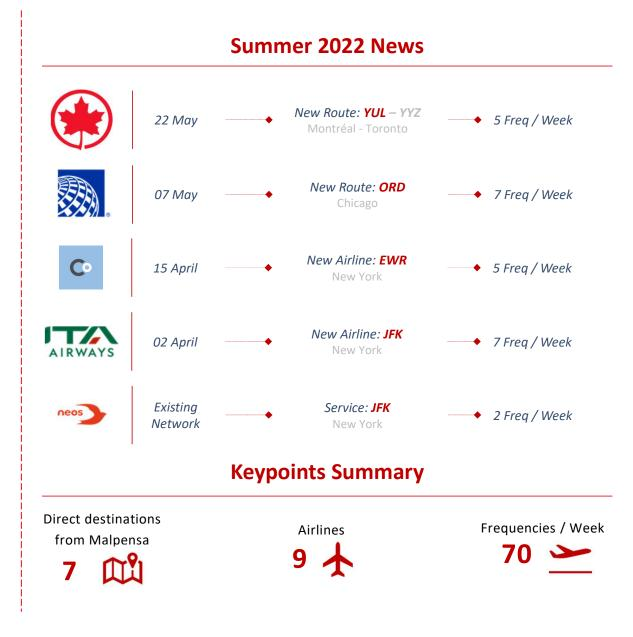
Milan Airports

SEA

SEA Milan 03. Milan Airports: Markets Recovery (Seats Offered)

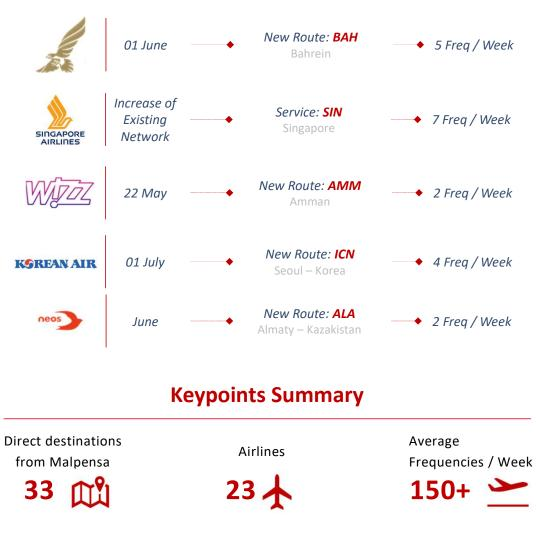








Summer 2022 News



Source: OAG ANALYSER





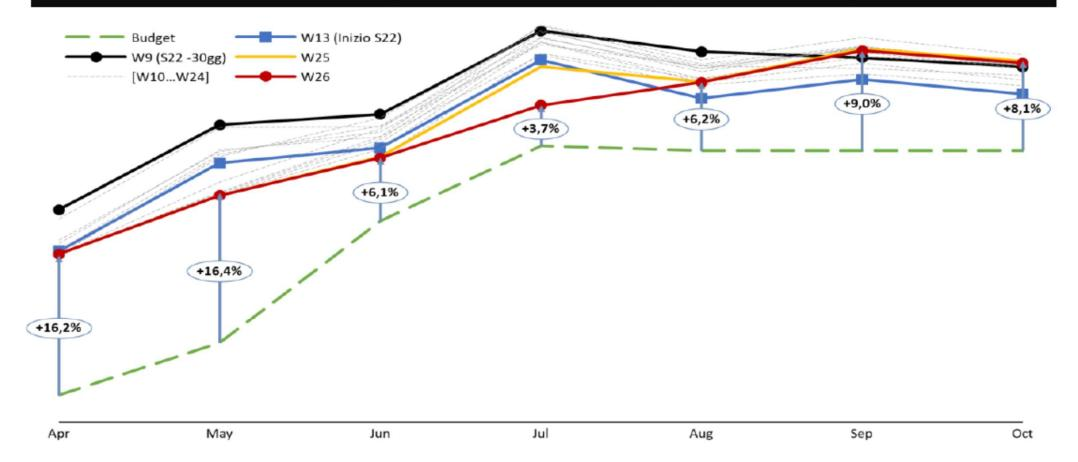
rce: OAG ANALYSER

03. Analisi andamento delle partenze aggiornato alla settimana del 27 giugno 2022 (W26)

Milan Airports

SEA

Andamento delle partenze del Sistema Aeroportuale di SEA S.p.A





04 LIN Focus



04. LIN Focus

Summer 2019

Summer 2022









Direct Destinations from Linate: 44





Milan Airports

GRAZIE

Vittorino Capobianco Aviation Business Development Head of Destination Management